ATM1900 / ATM1900T

The *Atlas* ATM1900/ATM1900T is a high performance 19" color TFT flat panel monitor specifically designed for harsh industrial environments including Class I Division 2, Class II Division 2 and Class III Hazardous Locations. The ATM1900/ATM1900T accepts standard analog VGA input, or digital DVI input, and can display all VESA video modes up to 1280 x 1024 at 75Hz, 2000:1 contrast with 16 million colors. An optional 5-wire analog touch screen (ATM1900T) is available that offers both RS-232 and USB interface capability. The monitor is housed in a heavy duty steel chassis with a powder coated machined aluminum bezel. The monitor is certified to NEMA 4/4X/12 standards and is UL/CUL listed. Panel mounting is simplified using convenient mounting clips instead of conventional studs. All monitors are shipped with a power input wiring receptacle, 6' VGA cable, 6' RS-232 cable (ATM1900T only), 2m USB Cable (ATM1900T only), mounting hardware, Quick Installation Guide, and CD-ROM containing Hardware User's Guide (ATM-19-USER) and touch screen driver software for Windows*.



1.00/7.00





*Visit automationdirect.com for specific operating system requirements.

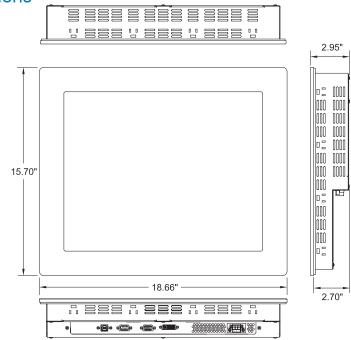
Specifications

- 17" color TFT LCD display
- UL 508 and ANSI/ISA 12.12.01-2012 listed for Hazardous Locations: Class I, Division 2, Groups A, B, C, D; Class II, Division 2, Groups F and G and Class III hazardous locations when mounted in a NEMA Type 1, 4, 4X or 12 enclosure
- NEMA 4/4X/12 front bezel
- · 2-year warranty
- Integral 100-240 VAC power supply
- · Simplified installation with no studs
- Thin design only 2.4" behind bezel
- Accepts analog 15-pin Video input, digital input DVI-D
- VESA compliant all modes up to SXGA, 16 million colors
- Optional 5-wire resistive touch screen with both RS-232 and USB interface

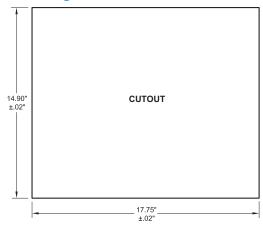


NOTE: Don't forget the optional cables shown on the Accessories page.

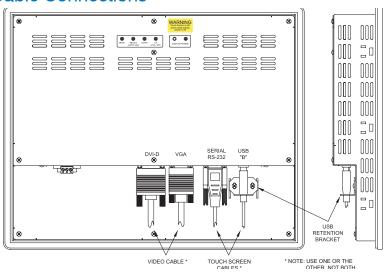
Dimensions



Mounting Cutout



Cable Connections



LCD Monitor Specifications



| LCD Monitor Specifications | | | | | | | |
|--|--|--|--|------------------------|--|-------------------------|--|
| Part Numbers | | | | | | | |
| Nominal Size | 1 | 5" | 17 | 7" | 1 | 9" | |
| Price | 6.00 | 2.00 | 7.00 | 3.00 | 1.00 | 7.00 | |
| DISPLAY | | | | | | | |
| Display Type | | TFT Active Matrix | | | | | |
| Display Diagonal Size | 14.96" (| 14.96" (380 mm) 17.04" (432.8 mm) | | | 18.97" (481.8 mm) | | |
| Display Size (Active Area H x W) | 8.98" x 11.97" (228.1 mm x 304.0 mm) | | 10.64" x 13.30" (270.3 mm x 337.8 mm) | | 11.85" x 14.82" (301.0 mm x 376.4 mm) | | |
| Native Resolution | XGA, 1024 x 768 | | SXGA, 12 | | | | |
| VESA Modes Supported | Up to 1280 x 1024 @75Hz | | | | | | |
| Displayable Colors | | | 16 | 5M | | | |
| Brightness, Typical | 25 | 0 Nit | 300 Nit | | 270 Nit | | |
| Contrast Ratio, Typical | 80 | 00:1 | 1000:1 | | 2000:1 | | |
| Horizontal/Vertical View Angle, CR>5, Typical | 150°/145° | | 170°/170° | | 178 | ²/178° | |
| Backlight Life | | | 50,000 hrs | , Minimum | | | |
| Display Input Signal | | | Analog 15-Pin | D-Sub, DVI-D | | | |
| Impact Window | | 0.125" (3.2 mm) Lexan (polycarbonate), clear hard coat | | | | | |
| PHYSICAL | | | | | | | |
| Overall Monitor Dimensions (H x W x D) | 12.80" x 15.80" x 2.65" (325.1 mm x 401.3 mm x 67.3 mm) | | 14.48" x 17.14" x 2.85" (367.8 mm x 435.4 mm x 72.4 mm) | | 15.70" x 18.66" x 2.95" (398.8 mm x 474.0 mm x 74.9 mm) | | |
| Cutout Dimensions (H x W) | 12.00" x 15.00" (304.8 mm x 381.0 mm) | | 13.70" x 16.35" (348.0 mm x 415.3 mm) | | 14.90" (378.5 mm | x 17.75" x 450.9 mm) | |
| Chassis Depth | 2.4" (61.0 mm) | | 2.6" (66.0 mm) | | 2.7" (68.6 mm) | | |
| Bezel Construction | 0.25" (6.4 mm) Machined Aluminum with recessed gasket pocket | | | | | | |
| Bezel Finish | Dark Gray Textured Powder Coated | | | | | | |
| Chassis Construction | 16 Gauge CRS Steel | | | | | | |
| Weight | 14.0 lbs (6.4 kg) | | 18.5 lbs (8.4 kg) | | 21 lbs (9.5 kg) | | |
| Shipping Weight | 19 lbs | (8.6 kg) | 23.5 lbs (10.7 kg) | | 26 lbs (11.8 kg) | | |
| ELECTRICAL | | | | | | | |
| AC Input Voltage | 100 - 240 VAC, 50/60 Hz | | | | | | |
| AC Input Current | 0.5A Maximum | | 1A Ma) | | | | |
| Input Power | ≤ : | ≤ 25W | | ≤ 30W | | ≤ 35 W | |
| ENVIRONMENTAL | | | | | | | |
| Operating Temperature | 0 to 50 °C (32 to 122 °F) | | | | | | |
| Storage Temperature | -20 to 60 °C (-4 to 140 °F) | | | | | | |
| Operating and Storage Humidity | 20% to 80% RH, noncondensing | | | | | | |
| Operating Shock | 15g peak acceleration, 11msec | | | | | | |
| Operating Vibration 5-2000 Hz | 0.006" peak to peak, 1g max | | | | | | |
| Operating Altitude | Sea level - 10,000 feet | | | | | | |
| Storage Altitude | | | Sea level - | 40,000 feet | | | |
| AGENCY | | | | V440 ID05 | | | |
| Front Panel NEMA Rating | NEMA 4/4X/12, IP65 | | | | | | |
| FCC | 47 CFR, Part 15, Class A | | | | | | |
| EU Compliance | EN 55022: Class A, EN 61000-3-2: Class A, EN 61000-3-3, EN 61000-6-2, IEC 60950-1 | | | | | | |
| Safety Agency Approvals | UL 508 Listed (file #E157382), ANSI/ISA 12.12.01-2012 Listed* (file #E200031), cUL Listed CSA C22.2, #142, CSA C22.2, #143* | | | | | | |
| * Suitable for use in Class I, Division 2, Group | os A, B, C and D, Class | s II, Division 2, Groups | F and G, Class III Haza | rdous Locations or Non | -Hazardous locations | only. | |

^{*} Suitable for use in Class I, Division 2, Groups A, B, C and D, Class II, Division 2, Groups F and G, Class III Hazardous Locations or Non-Hazardous locations only For use on a flat surface of a type 1, 4, 4X or 12 enclosure with provisions for Class I Division 2 wiring methods
Temperature Code: T5

LCD Monitor Specifications (cont'd)

| Touch Screen Specifications | | | | | | |
|--|--|----------|----------------|--|--|--|
| Part Numbers | ATM1500T | ATM1700T | ATM1900T | | | |
| TOUCH SCREEN (Optional) | | | | | | |
| Touch Screen Technology | 5- Wire Analog Resistive | | | | | |
| Interface | USB 1.1 and Serial RS-232 | | | | | |
| Resolution | 4096 x 4096 | | | | | |
| Positional Accuracy (Maximum Error) | 0.18" (4.6 mm) | | 0.19" (4.8 mm) | | | |
| Positional Accuracy (Standard Deviation of Error) | <0.08" (<2.0 mm) | | | | | |
| Screen Finish | Anti-Reflective, Surface Durability - 3H per ASTM D3363 | | | | | |
| Chemical Resistance | Acetone, Methylene Chloride, MEK, Isopropyl Alcohol, Hexane, Turpentine, Mineral Spirits, Unleaded gasoline, Diesel fuel, Motor oil, Transmission fluid, Antifreeze, vinegar, ammonia-based glass cleaner. | | | | | |
| Electrostatic Protection | Per EN 61000-4-2, 1995, Withstands 20 discharges up to 15 kV | | | | | |
| Expected Life | >35,000,000 Activations | | | | | |



Supported PC Video Modes

| | | | Video Modes | | | |
|--------------------|--------------------|--------------------------|-----------------------|--------------------|--------------------|---|
| Mode | Dot Clock (MHz) | Horizontal Freq (KHZ) | Vertical Freq (Hz) | H Sync Polarity | V Sync Polarity | Display Modes for Best Image Quality |
| 640 x 350 @ 70Hz | 25.144 | 31.430 | 70.000 | P | N | |
| 640 x 400 @ 70Hz | 28.287 | 31.430 | 70.000 | N | Р | |
| 720 x 400 @ 70Hz | 28.287 | 31.430 | 70.000 | N | Р | |
| 640 x 480 @ 60Hz | 25.175 | 31.469 | 59.940 | N | N | |
| 640 x 480 @ 72Hz | 31.500 | 37.861 | 59.940 | N | N | |
| 640 x 480 @ 75Hz | 31.500 | 37.500 | 75.000 | N | N | |
| 800 x 600 @ 56HZ | 36.000 | 35.156 | 56.250 | Р | Р | |
| 800 x 600 @ 60Hz | 40.000 | 37.879 | 60.317 | Р | Р | |
| 800 x 600 @ 72Hz | 50.000 | 48.077 | 72.188 | Р | Р | |
| 800 x 600 @ 75Hz | 49.500 | 46.875 | 75.000 | Р | Р | |
| 1024 x 768 @ 60Hz | 65.000 | 48.363 | 60.005 | N | N | ATM1500/ATM1500T |
| 1024 x 768 @ 70Hz | 75.000 | 56.476 | 70.070 | N | Р | ATM1500/ATM1500T |
| 1024 x 768 @ 75Hz | 78.750 | 60.023 | 75.030 | Р | Р | ATM1500/ATM1500T |
| 1280 x 1024 @ 60Hz | 108.000 | 63.981 | 60.020 | Р | Р | ATM1700/ATM1700T & ATM1900/ATM1900T |
| 1280 x 1024 @ 75Hz | 135.000 | 79.976 | 75.035 | Р | Р | ATM1700/ATM1700T & ATM1900/ATM1900T |



Atlas™ Industrial Grade **LCD Monitors**



These heavy duty PC monitors offer superb quality at a competitive price. Their compact size and very thin panel mounted depth (less than 2.75") allows them to be used in size restricted projects. And the hazardous locations listing makes them ideal for installation in harsh environments found in many factory automation applications. All sizes are available in nontouch or with a 5-wire analog resistive touchscreens. There are currently three sizes, 15", 17", and 19", in this series.

The ATLAS series includes 15" XGA, 17" SXGA, and 19" SXGA LCD monitors. All models come standard with 100-240 VAC input power supplies and have NEMA 4/4X/12 panel-mountable front bezels. All units provide Analog Video (VGA) and Digital Video Input (DVI) connections and 5-wire analog resistive touchscreen "T" models supply connection via either USB or RS-232. The entire series is UL/cUL listed and is UL approved for Class I Division 2, Class II Division 2 and Class III hazardous locations.

Features

Integrated Power Supply

- · Optional non-touch or 5-wire analog resistive touch screen available
- UL 508 and ANSI/ISA 12.12.01 listed for Hazardous Locations: Class I, Division 2, Groups A, B, C, D; Class II, Division 2, Groups F and G and Class III.
- NEMA 4/4X/12 front bezel
- Integral 100-240 VAC power supply
- RS-232 and USB support for touch screen models
- Simplified installation with no studs
- VESA compliant all modes up to SXGA, 16 million colors
- · 2-year warranty

ATM1500

ATM1500T (touch)



ATM1500 - 15"

- 15" color TFT LCD display
- XGA, 1024 x 768 native resolution · 16 million colors
- 40,000 hrs backlight Life
- Integral 100-240 VAC power supply · Simplified installation with no studs
- Thin design only 2.4" behind bezel
 (DVI) Digital Video Inputs
- · Accepts analog 15-pin video input

ATM 1700





ATM1700 - 17"

- 17" color TFT LCD display
- SXGA, 1280 x 1024 native resolution
- 16 million colors
- . 50.000 hrs backlight life
- Integral 100-240 VAC power supply
- · Simplified installation with no studs Thin design - only 2.6" behind bezel
- . (DVI) Digital Video Inputs
- · Accepts analog 15-pin video input

ATM1900





ATM1900 - 19"

- 19" color TFT LCD display
- SXGA, 1280 x 1024 native resolution
- 16 million colors
- . 40,000 hrs backlight life
- Integral 100-240 VAC power supply Simplified installation with no studs
- Thin design only 2.7" behind bezel
- . (DVI) Digital Video Inputs
- Accepts analog 15-pin video input

Quality Industrial Monitors at a Great Price!





"T" models have resistive touchscreens

UL, cUL approved NEMA 4/4X/12, IP65 FCC 47 CFR, Part 15, Class A Bezel Construction

Bezel Construction:

0.25" Machined Aluminum with a recessed gasket pocket to keep moisture out and powder coated treated with an attractive dark gray textured powder coating

FRONT

Impact Window:

.125" Lexan(Polycarbonate) with a clear hard coat

TFT Active Matrix with auto-scaling, auto-adjusting (VESA compliant - all modes up to SXGA). Up to 1280 x 1024 native resolution.

5 wire analog resistive touch-screen (xxxx T part #): Allows fine-featured touch control; works with gloved hands and is durable and reliable in industrial environments.

ELO provided

drivers for Windows 7, VISTA, WinXP, Win2000, WinNT, Win98, Win95 and DOS. Software works

on USB 2.0 and serial RS-232.

Simplified installation with no studs, housed in a heavy duty steel chassis with a powder coated machined aluminum bezel (mounting clips included)

VESA Ready VESA arm mount ready (100mm)

UL Approved for

Class | Division 2

Hazardous Locations Integrated Power Supply Screen setup via rear keypad prevents tampering "Auto-adjust" button on back panel keypad for easy display optimization

Ventilation located on all sides to reduce heat buildup 0 to 50 °C (32 to

USB Cable The 16-gauge CRS steel chassis provides corrosion resistance and extra strength. the USB cable RS-232 monitor)

Bracket keeps from loosening (includedwith

> Compact size and very thin panel mount depth of less than 2.75" saves enclosure space

Recessed cable connections conserve panel space

Built in Power Supply 100-240 VAC, 50/60 Hz simplifies and reduces installation cost.

BACK







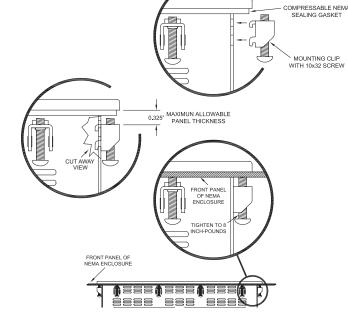
Touch mod-

0.25" THICK MONITOR FRONT BEZEL

Mounting clip installation

To install the monitor, make a cutout (according to the cutout diagram for the respective monitor) through one of the walls of your NEMA enclosure. Next, hold the monitor in place and install the mounting clips. The monitor uses "U"-shaped clips and a special gasket to achieve a proper seal. Tighten the clips to the point where the back of the monitor's bezel just begins to contact the front of the NEMA enclosure. The use of an adjustable torque driver is recommended. The screws should be tightened to 8 inch-pounds. Tighten the clips in a cross pattern to develop an even pressure on the sealing gasket. DO NOT OVERTIGHTEN AS DAMAGE CAN RESULT, CAUSING LOSS OF SEALING INTEGRITY.

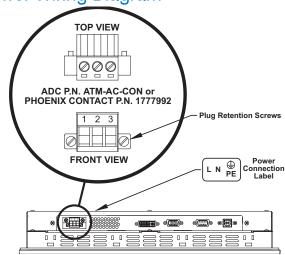
Mounting Clip Diagram



Connecting power

The monitor is powered from 100-240 VAC, 50/60 Hz. Power is connected to the monitor through a removable Phoenix Contact plug (ADC P.N. ATM-AC-CON or Phoenix Contact P.N. 1777992) that allows for screw termination of field wiring. The use of 18 AWG or greater (12 AWG maximum wore) wire is recommended. Connect the field wiring according to the appropriate table below. After the connections are made, make sure the power cnoconne screws (the two screws shown in the "Front View" below) are securely tightened. This will prevent the plug from pulling out.

Power Wiring Diagram

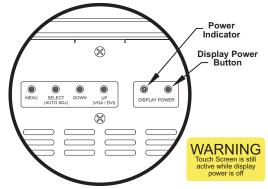


| 100 VAC - 240 VAC INPUT (1.0 Amps Min) | | | | | |
|--|---------|-------------------------|--|--|--|
| 1 2 2 | PIN No. | Definition | | | |
| | 1 | AC Line Input | | | |
| | 2 | AC Neutral Return | | | |
| | 3 | Protective Earth Ground | | | |

Setting the On-Screen Display (OSD) controls

The On Screen Display (OSD) controls are used for making adjustments to the monitor's settings and are located on the back of the monitor. They consist of a single LED and five pushbuttons (functions are described in Chapter 3 of the respective monitor's Hardware User's Guide) located on the Documentation and Driver CD, or downloadable from the Online Documentation area of the *Automation Direct* Web site.

OSD Controls



OSD Main Menu Display



Atlas PC Monitor Accessories

Accessories & Replacement Parts

| Part Number | Description | Price |
|---------------|--|-------|
| ATM-CBL-VGA10 | 10 ft. 15-pin coaxial VGA cable. Connects any Atlas monitor to a standard VGA card. | |
| ATM-CBL-VGA25 | 25 ft. 15-pin coaxial VGA cable. Connects any Atlas monitor to a standard VGA card. | |
| ATM-CBL-VGA50 | 50 ft. 15-pin coaxial VGA cable. Connects any Atlas monitor to a standard VGA card. | |
| ATM-CBL-DV3M | 10 ft. (3 meter) DVI (type D) video cable. Connects M1700 and M1900 to a standard DVI-D port. DVI cables provide a higher bandwidth video interface than the VGA cables. | |
| ATM-CBL-10 | 10 ft. serial communication cable. Connects Atlas monitor to std. 9-pin RS-232 port. | |
| ATM-CBL-25 | 25 ft. serial communication cable. Connects Atlas monitor to std. 9-pin RS-232 port. | |
| ATM-CBL-50 | 50 ft. serial communication cable. Connects Atlas monitor to std. 9-pin RS-232 port. | |
| USB-CBL-AB3 | 3-ft (0.9 meter) Standard USB 2.0 cable with Standard-A plug to Standard-B plug. Suitable for all USB devices. | |
| USB-CBL-AB6 | 6-ft (1.8 meter) Standard USB 2.0 cable with Standard-A plug to Standard-B plug. Suitable for all USB devices. | |
| USB-CBL-AB10 | 10-ft (3 meter) Standard USB 2.0 cable with Standard-A plug to Standard-B plug. Suitable for all USB devices. | |
| USB-CBL-AB15 | 15-ft (4.6 meter) Standard USB 2.0 cable with Standard-A plug to Standard-B plug. Suitable for all USB devices. | |
| ATM-AC-CON | Replacement Power Wiring Connector for AC Powered Units. | |
| ATM-CLIP | Replacement flat panel mounting clip kit. Package of 16 clips and screws. | |

USB-CBL-AB3



USB-CBL-AB6



USB-CBL-AB10



USB-CBL-AB15

ATM-CBL-VGA10



ATM-CBL-10





ATM-CBL-VGA25



ATM-CBL-25



ATM-AC-CON



ATM-CBL-VGA50



ATM-CBL-50



ATM-CLIP



ATM-CBL-DV3M

